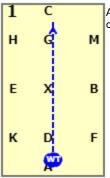


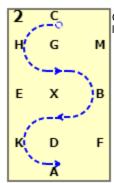
DRO LEVEL 3 - TEST B (2020)

[20x40, viewed from A end]

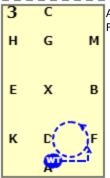
page 1 of 2



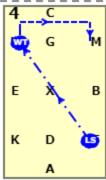
AC: A enter at working trot and proceed down the centre line with out halting.



CA: C turn left and proceed on to a serpentine, 3 loops, finishing at A

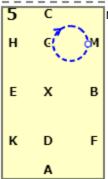


AF: Working trot F: Circle left 10 metres

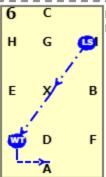


FXH: Show some medium strides

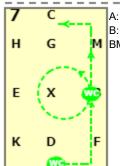
HCM: Working trot



M: Circle right 10 metres



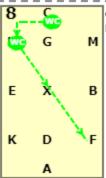
MXK: Show some medium strides KA: Working trot



A: Transition to working canter

B: Circle left 15 metres

M BMC: Working canter

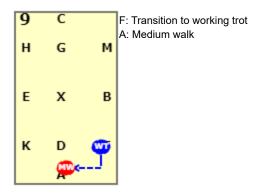


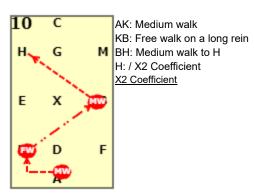
CH: Working canter

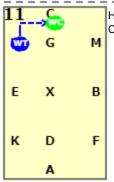
HXF: Change the rein in working canter

DRO LEVEL 3 - TEST B (2020)

page 2 of 2

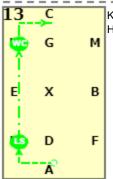






HC: Transition to working trot at H C: Transition to working Canter at C H G ME

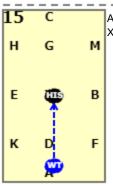
CB: Working canter
B: Circle right 15 metres
BFA: Working canter



KH: Show some medium strides HC: Working canter

H G M
E X B
K D F

C: Transition to working trot CMBFA: Working trot



AX: A down the centre line. X: Halt immobility salute